
# roamler

STRAWBERRY SEASON



In the upcoming months, the consumption of strawberries will rise due to the start of the **strawberry season**. This is the perfect time to learn more about the European preferences concerning the consumption of this summery and refreshing red fruit.



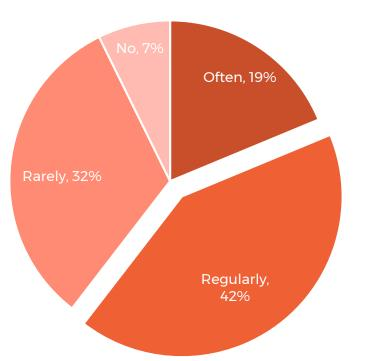
We've asked our large community of shoppers to tell us about their preferences in terms consumption, frequency, shopping channel and much more.





# STRAWBERRIES LOVED THROUGHOUT EUROPE

An impressive amount of 93% of Europeans consume strawberries. The majority of Europeans (42%) says to consume strawberries on a regular basis. Unsurprisingly, the percentages increase during spring (60%) and summer (67%). Throughout Europe, indeed, May, June and July are the most popular months to eat strawberries.



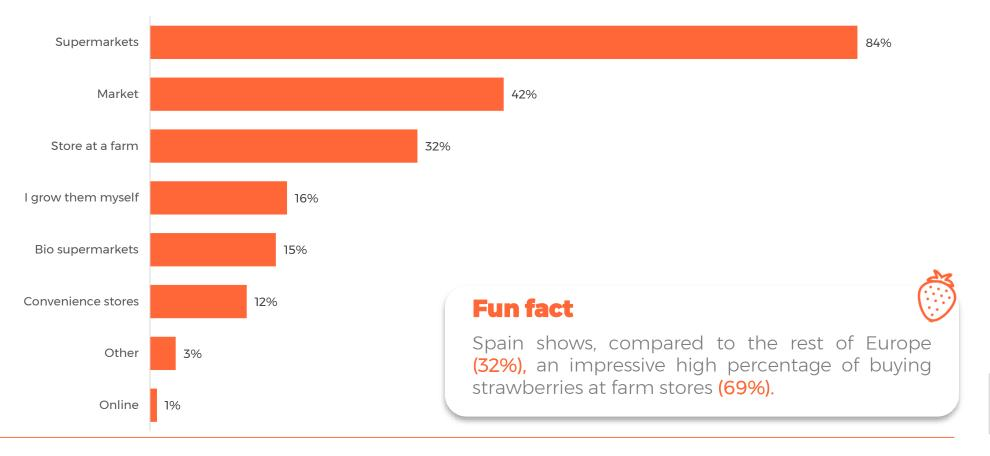
#### **Fun facts**

- Spain (82%) and Italy (83%) are the only European countries that consume more strawberries during spring rather than summer.
- The UK shows a remarkably high percentage of people eating strawberries "all year round" (53%), compared to the European average (19%).



# SUPERMARKETS ARE THE FAVOURITE CHANNEL

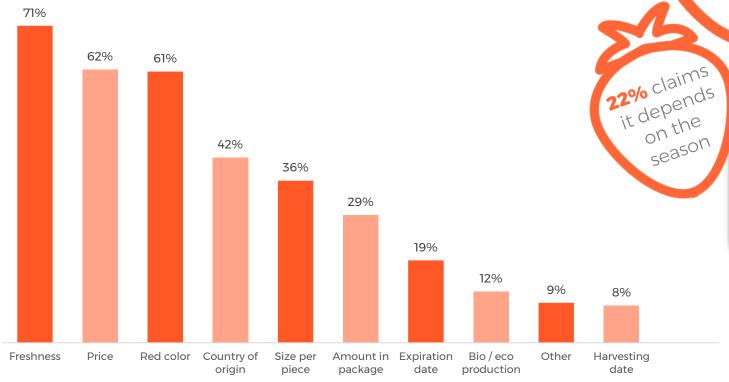
With 84% preferences, supermarkets are the most popular shopping channel to buy strawberries. Surprisingly 16% grows them in-house.





# WHAT DO WE LOOK FOR?

Freshness (71%), price (62%) and red color (61%) are most important factors influencing the purchase decision.

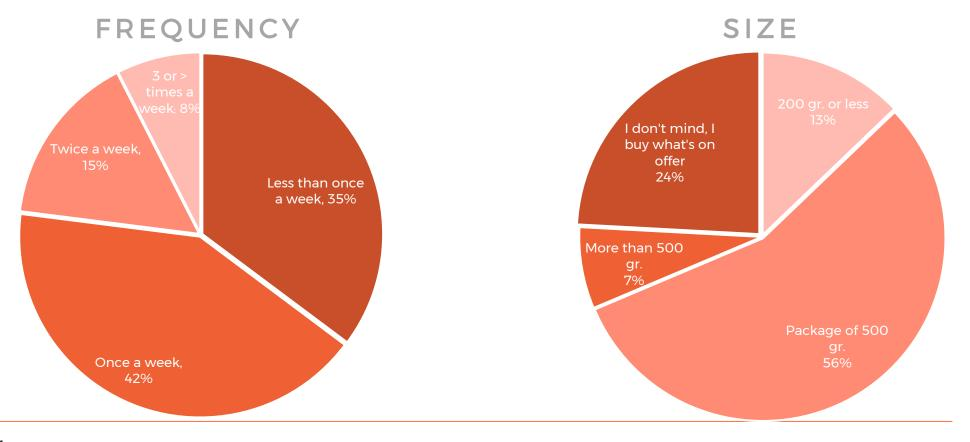


31% only buys nationally produced strawberries 33% doesn't care♥ Where they're Produced Italy (47%) and France (44%) prefer nationally produced strawberries. The UK (13%) and Netherlands (17%), instead care the least.



# STRAWBERRIES: A WEEKLY TREAT!

During the strawberry season, the majority of European consumers (42%) buys strawberries once a week, usually in a package size of 500 grams (56%). Most Europeans spend between 5-10 euros per week.

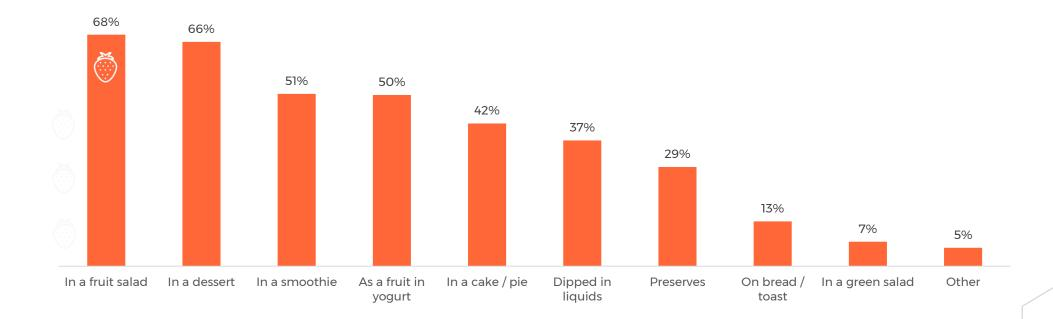




# HOW DO WE LIKE THEM?

Taste (95%), refreshment (53%) and the fact that strawberries are a seasonal fruit (47%) are the main reasons why Europeans buy and consume them.

Meals where strawberries are most enjoyed are desserts (67%) and snacks (58%).





# MORE FUN FACTS!

An impressive 16,5% of respondents declares to grow strawberries themselves!



An average of **81%** of European consumers keep strawberries in the **refrigerator** (this is reco mmended).

In Germany, however, 23% clai ms to store strawberries in kitchen cabinets. Only **28%** of Europeans has heard of the "Pineberry". A white strawberry that looks like a pineapple, hence the name.

This odd looking strawberry is mostly known by consumers from Belgium (47%) and the Netherlands (39%).

Only 8% of Europeans claim to <u>not</u> like strawberries in their natural, raw state, pre ferring them incorporated in a dish.

The Netherlands scores the highest perce ntage of consumers enjoying strawberries on toast (59%).





#### CROWDSOURCING SOLUTIONS FOR FIELD MARKETING

The findings presented in this report are based on the results of an investigative task submitted to the Roamler Crowd during the month of March 2019. The purpose was to determine the crowd's purchasing practices when it comes to strawberries. The findings take into account data collected from **3.808** respondents, located in Italy, Spain, Belgium, The Netherlands, Germany, France and the UK.

Would you like to receive more information? Contact us at <u>press@roamler.com</u>

www.roamler.com